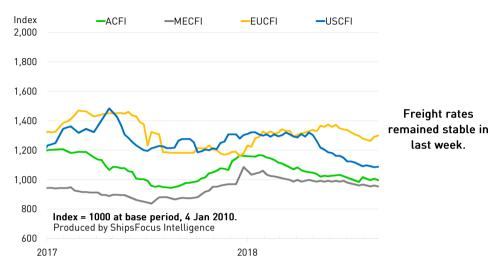
# ShipsFocus Weekly Chemical Shipping Report

USD/MT

### **ShipsFocus Global Chemical Freight Indices**



#### Asian Chemical Freight Rates

Cargo	Trade	This issue	Last issue	Change	12-Week Trend
Bulk Chemicals	5kt ME Gulf/NE Asia	42.25	42.50	-0.6%	~~~~
	5kt SE Asia/NE Asia	27.50	27.75	-0.9%	$\sim$
	5kt Intra-NE Asia	22.00	22.25	-1.1%	
Palm Oil	12kt E.Msia/China	28.50	28.75	<b>-0.9%</b>	~~~<
	12kt Straits/WC India	27.75	27.50	0.9%	
	40kt Straits/EU-Cont	39.50	39.00	1.3%	

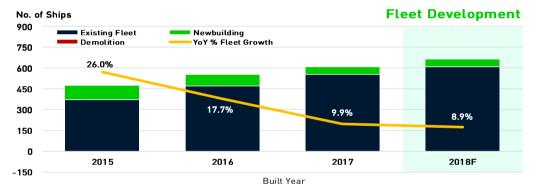
Copyright © 2018 ShipsFocus Intelligence

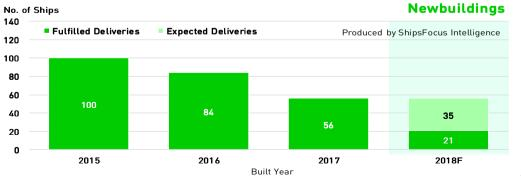


## Ship type: 49-52kDWT Chemical& Product Tanker

	This issue	Last issue	Change	12-Month Trend	
ShipsFocus Bunker Price Index	2,735	2,685	1.9%	~~~	weekly
1-Year Time-Charter Rate (USD/day)	13,000	13,000	0.0%	$\sim$	weekly
5-Year S&P Price Indicator (USD mil)	27	26	0.5%		quarterly

\* The ShipsFocus Chemical Tanker Price Indicator is a theoretical measure of S&P price per unit tonnage, adjusted to NB resale price.





#### http://www.shipsfocus.com/ enquiry@shipsfocus.com