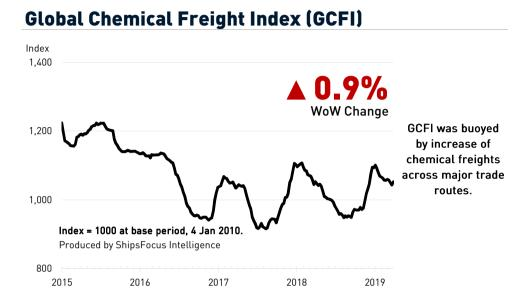
# **ShipsFocus Weekly Chemical Shipping Report**

USD/MT



#### **Asian Chemical Freight Rates**

Cargo	Trade	This issue	Last issue	Change	12-Week Trend
Bulk Chemicals	5kt ME Gulf/NE Asia	45.00	44.75	0.6%	
	5kt SE Asia/NE Asia	33.75	33.50	<b>0.7</b> %	
	3kt Intra-NE Asia	26.00	25.75	1.0%	<u> </u>
Palm Oil	12kt E.Msia/China	30.25	30.25	0.0%	$\sim$
	12kt Straits/WC India	32.75	32.75	0.0%	$\sim\sim$
	40kt Straits/EU	43.00	43.00	0.0%	$\sim$

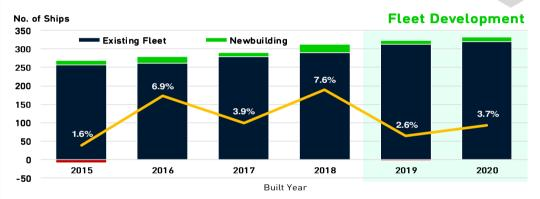
Copyright © 2019 ShipsFocus Intelligence



### Ship Type: 19,900DWT STST Chemical Tanker

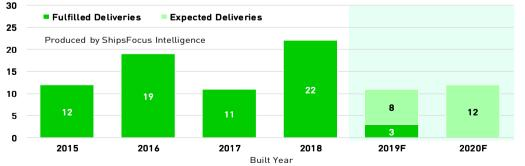
	This issue	Last issue	Change	12-Month Trend
ShipsFocus Bunker Price Index	2,586	2,558	1.1%	weekly
1-Year Time-Charter Rate (USD/day)	12,875	12,850	0.2%	weekly
5-Year S&P Price Indicator (USD mil)	18.1	23.7	-23.6%	quarterly

\* The ShipsFocus Chemical Tanker Price Indicator is a theoretical measure of S&P price per unit tonnage, adjusted to NB resale price.



## No. of Ships Fulfilled Deliveries

#### Newbuildings



http://www.shipsfocus.com/ enquiry@shipsfocus.com