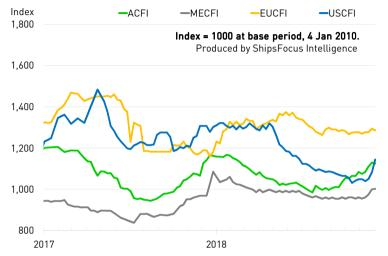
## **Global Chemical Freight Indices**



US shipments continue to lead chemical freight rates, achieved 5.72% WoW growth.

USD/MT

**Asian Chemical Freight Rates** 

40kt Straits/EU-Cont

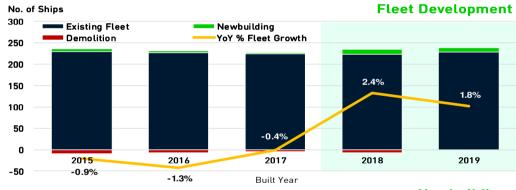
Cargo	Trade	This issue	Last issue	Change	12-Week Trend
	5kt ME Gulf/NE Asia	46.25	46.00	0.5%	~
Bulk Chemicals	5kt SE Asia/NE Asia	31.00	30.50	1.6%	
	5kt Intra-NE Asia	27.00	27.25	-0.9%	
	12kt E.Msia/China	29.25	29.00	0.9%	
Palm Oil	12kt Straits/WC India	32.00	31.75	0.8%	~~~

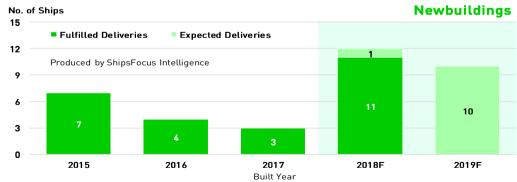
Copyright © 2018 ShipsFocus Intelligence

## Ship Type: 17,000DWT Coated Chemical Tanker

	This issue	Last issue	Change	12-Month Trend
ShipsFocus Bunker Price Index	2,459	2,469	-0.4%	weekly
1-Year Time-Charter Rate (USD/day)	9,500	9,475	0.3%	weekly
5-Year S&P Price Indicator (USD mil)	12.0	13.2	-9.5%	quarterly

<sup>\*</sup> The ShipsFocus Chemical Tanker Price Indicator is a theoretical measure of S&P price per unit tonnage, adjusted to NB resale price.





40.25

40.00

0.6%